

Date:

Mus Verpakkingen

Information sheet

Packaging item: Ø286 mm Conical UN

UN Lug closed cover 286 and spout (system)

1-7-2012

N/A

Internal	code:

Body construction		
Material	Tinplate *)	
Tin Coating	E2.0/2.0	
Thickness (mm)	0,35	
Side seam	Welded	
Side stripe inside	Plain/powder	
Coating inside	Plain/lacquered	
Coating outside	Plain/lacquered/decorated	
Bottom construction		
Material	Tinplate *)	
Tin Coating	E2.0/2.0	
Thickness (mm)	0,38	
Compound type	Synthetic rubber	
Coating inside	Plain/Imcare	
Coating outside	Plain/Imcare	
Ear construction		
Material	Tinplate *)	
Tin Coating	E2.0/2.0	
Thickness (mm)	0,38	
Feature	2 Welded ears	
Bail handle construction		
Material	Zinc coated wire (3.8 mm)	
Plastic grip	PE, round	
Тор		
Material	Tinplate *)	
Tin Coating	E2.0/2.0	
Thickness (mm)	0,49	
Cover type	ULDS286	
Gasket	PVC	
Coating inside	Plain/lacquered	
Coating outside	Plain/lacquered	
Mass (g) ± 5%	484	
Closure		
Туре	N.a.	



Mus Verpakkingen

Information sheet

Packaging item: Ø286 mm Conical UN

UN Lug closed cover 286 and spout (system)

1-7-2012

N/A

Internal code:

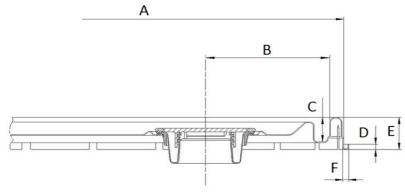
Date:

Capacities, weights and dimension				
Nominal	Conipail	Maximum	Weight	Factory finished
height	type	capacity	± 5%	can height
		(I)	(g)	(mm)
237,0	BPCS132	13,2	931,0	237 +4/-0
293,0	BPCS165	16,5	1069,0	293 +4/-0
353,0	BPCS201	20,1	1208,0	353 +4/-0
370,0	BPCS212	21,2	1243,0	370 ± 2
378,0	BPCS217	21,7	1266,0	378 +4/-0
390,0	BPCS221	22,1	1283,0	390 ± 2
404,0	BPCS231	23,1	1325,0	404 +4/-0
440,0	BPCS255	25,5	1420,0	444 +4/-0
466,0	BPCS270	27,0	1474,0	466 +4/-0
Remarks				
Approval			UN/1A2/Y1.8/100//NL/PR2255	
Suitability				BPSC132 up to BPCS270

^{*)} Tinplate according to EN10202, except for Imcare components



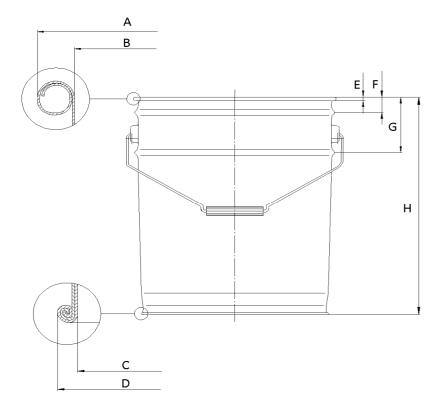
UN lug cover 286 (system) and spout



Dimensions		
Α	303.75	
В	80 +3/-0	
С	16	
D	4.5	
Ε	26.5	
F	4.5	

Approval	UN/1A2/Y1.8/100//NL/PR2255
Suitability	BPSC132 up to BPSC270

CAN DRAWING

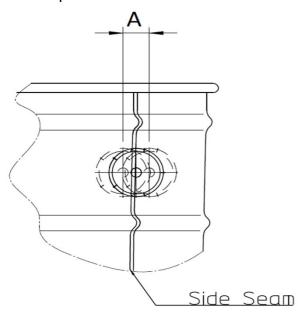


Dimensions

Α	300
В	286
O	269
D E	276
	7
F	25
G	90
Η	See page 1
J	1
K	1



Bail ear position



Bail ear position
A 0 ± 10